FRIGIDAIRE.

Top Mount Refrigerators

FFHT1621T S/W/B



Signature Features

Store-More™ Humidity-Controlled Crisper Drawers

Keep your fruits and vegetables fresh in our humidity-controlled crisper drawers.

Full-Width Wire Freezer Shelf

Gives you a way to organize items in your freezer better so you can find food quickly.

Store-More™ Gallon Door Shelf

Door storage gives you room for larger items like a gallon of milk.

Reversible Door

Door can be installed to open left or right based on your needs.

16.3 Cu. Ft. Top Mount

Product Dimensions

Height (Including Hinges & Rollers)

Width 28"

Depth (Including Door) 29-7/8"

More Easy-To-Use Features

Clear Dairy Bin

Keep foods like butter, cheese and yogurt organized.

A.D.A. - Compliant¹

With accessible shelving, and controls that are positioned within arm's reach and allow one-hand operation, our top-freezer refrigerator is A.D.A.-Compliant.

ENERGY STAR® Most Efficient





Available in:



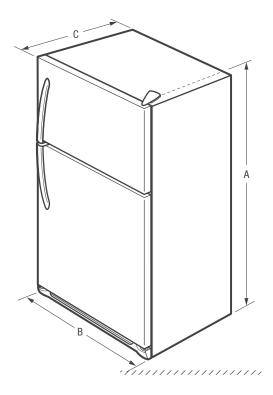
¹When properly installed, this model is A.D.A.-qualified based on the United States Access Board's A.D.A., A.B.A. Accessibility Guidelines and the Department of Justice's 2010 A.D.A. Standards for Accessible Design.

Top Mount Refrigerators

FFHT1621T S/W/B **16.3 Cu. Ft.**

| Features | |
|---|---------------------------------------|
| Door Design | Square |
| Door Handle Design | Black (S), Color-Coordinated (W/B) |
| Cabinet Finish (Textured) | Black (S), Color-Coordinated (W/B) |
| Door Stops | Yes |
| Door Hinge Covers | Black (S), Color-Coordinated (W/B) |
| Door Reverse Option | Yes |
| Rollers - Front/Rear | Fixed/Yes |
| Sound Package | |
| Toe Grille | Black (S), Color-Coordinated (W/B) |
| Refrigerator Features | |
| Interior Lighting | Standard |
| Refrigerator Shelves | 2 Full-Width Glass |
| Deli Drawer | 1 Half-Width |
| Wine/Can Rack | |
| Store-More™ Crisper Drawers | 2 Clear |
| Humidity Controls | 2 |
| Dairy Compartment | Clear Dairy Door |
| Door Bins | 3 Full-Width White |
| Door Racks | |
| Non-Slip Bin Liner | |
| Tall Bottle Retainers | |
| Gallon Door Storage | 1 |
| Freezer Features | |
| Door Bins | |
| Door Racks | 2 Full-Width White |
| Freezer Shelves | 1 Full-Width Wire |
| Factory Ice Maker w/ Large Ice Bin | Optional (PN# IM116) |
| Lighting | |
| Certifications | |
| A.D.ACompliant ¹ | Yes |
| ENERGY STAR* Most Efficient | Yes |
| Specifications | |
| Total Capacity (Cu. Ft.) | 16.3 |
| Refrigerator Capacity (Cu. Ft.) | 12.6 |
| Freezer Capacity (Cu. Ft.) | 3.7 |
| Power Supply Connection Location | Right Bottom Rear |
| Water Inlet Connection Location | Bottom Right |
| Voltage Rating | 120V/60Hz |
| Connected Load (kW Rating) @ 120 Volts² | 0.72 |
| Amps @ 120 Volts | 6.0 |
| Minimum Circuit Required (Amps) | 15 |
| Shipping Weight (Approx.) | 190 Lbs. |
| When preparly installed this model is A.D.A. qualified based on the | |

When properly installed, this model is A.D.A.-qualified based on the United States Access Board's A.D.A./A.B.A. Accessibility Guidelines and the Department of Justice's 2010 A.D.A. Standards for Accessible Design. ²For use on adequately wired 120V, dedicated circuit having 2-wire service with a separate ground wire. Appliance must be grounded for safe operation.



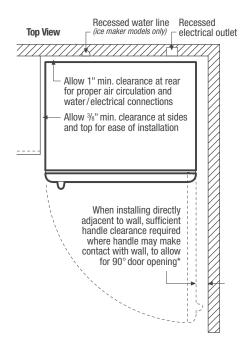
NOTE: For planning purposes only. Always consult local and national electric and plumbing codes. Refer to Product Installation Guide for detailed installation instructions on the web at frigidaire.com.



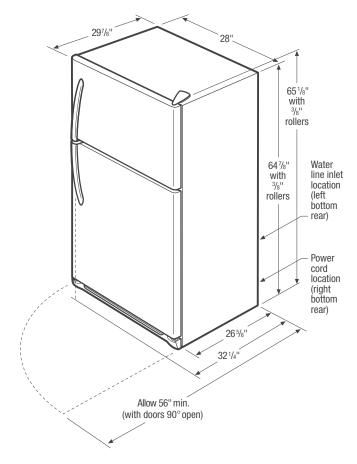
| Product Dimensions | |
|-----------------------------------|---------|
| A-Height (Incl. Hinges & Rollers) | 65-1/8" |
| B-Width | 28" |
| C-Depth (Incl. Door) | 29-7/8" |
| Depth with Door Open 90° | 56" |

Accessories information available on the web at **frigidaire.com**

FFHT1621T S/W/B 16.3 Cu. Ft.



* When installing refrigerator adjacent to wall, cabinet or other appliance that extends beyond front edge of unit, 20" minimum clearance recommended to allow for optimum 140° door swing, providing complete crisper access and removal. (Absolute 3" minimum clearance will ONLY allow for 90° door swing which will provide limited crisper access with restricted removal.)



Top Mount Refrigerator Specifications

- Product Shipping Weight (approx.) 190 Lbs.
- An electrical supply with grounded three-prong receptacle is required. The power supply circuit must be installed in accordance with current edition of National Electrical Code (NFPA 70) and local codes & ordinances.
- Voltage Rating 120V/60 Hz
- · Connected Load (kW Rating) @ 120 Volts = 0.72 kW
- Amps @ 120 Volts = 6.0 Amps
- · Always consult local and national electric & plumbing codes.
- Floor should be level surface of hard material, capable of supporting fully loaded refrigerator.
- Minimum 3/8" clearance required for sides and top of refrigerator with 1" clearance at rear to allow for ease of installation, proper air circulation, and plumbing/electrical connections.
- When installing refrigerator adjacent to wall, cabinet or other appliance that extends beyond front edge of unit, 20" minimum clearance recommended to allow for optimum 140° door swing, providing complete crisper access and removal. (Absolute 3" minimum clearance will ONLY allow for 90° door swing which will provide limited crisper access with restricted removal.)

- To ensure optimum performance, do not install in areas where temperature drops below 55°F or rises above 110°F and avoid installing in direct sunlight or close proximity to range, dishwasher or other heat source.
- For proper ventilation, front grille MUST remain unobstructed.
- · Recess electrical outlet when possible.
- Optional Ice Maker Kit (PN# IM116) available for installation in ice maker-ready models only.
- Water recess on rear wall recommended to prevent water line damage.
- Water Pressure Cold water line must provide between 30 and 100 pounds per square inch (psi).
- \bullet Copper tubing with 1/4" O.D. recommended for water supply line with length equal to distance from rear of unit to household water supply line plus 7 additional feet. Optional Water Supply Installation Kits available.

Note: For planning purposes only. Refer to Product Installation Guide on the web at frigidaire.com for detailed instructions.

Optional Accessories

• Ice Maker Kit - (PN# IM116).

