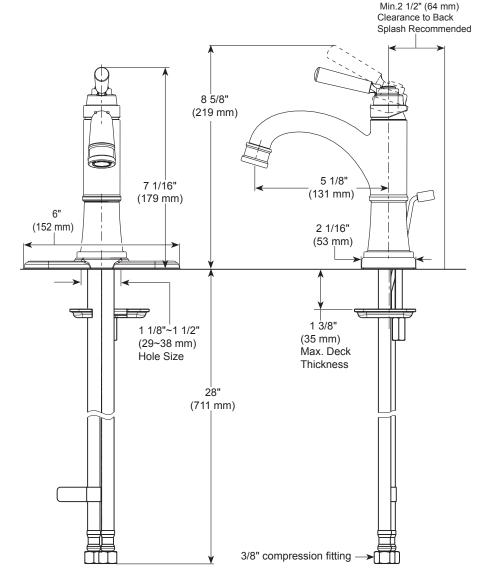
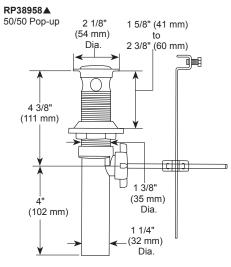
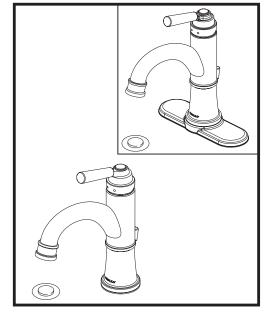
# PEERLESS

# P1523LF▲-M



## RP26533 Metal Pop-up 2 1/8' 1 5/8" (41 mm) (54 mm) Dia. 2 3/8" (60 mm) 3 3/8" (86 mm) 式巾 1 3/8" (35 mm) 4 5/8" Dia. (117 mm) 1 1/4" (32 mm)





### **BATHROOM FAUCET:**

- Westchester<sup>™</sup> Collection
- Single Handle Deck Mount
- 1 or 3 Hole Sink Applications

#### **STANDARD SPECIFICATIONS:**

- Maximum 1.0 qpm @ 60 psi, 3.8 L/min @ 414 kPa
- Solid brass casted body
- One or three hole mount (escutcheon optional, included)
- Ceramic cartridge
- Red/Blue indicator markings
- Polymer braided flexible supply hose with 3/8" compression fitting - 28" (711mm) long
- Models without suffix "M" have 50/50 pop-up type fitting with plated flange and stopper.
- Models with suffix "M" have metal drain with pop-up type fitting with plated flange and stopper.

#### **WARRANTY:**

 Parts and Finish - Lifetime limited warranty; or for commercial purchasers, 10 years for multi-family residential (apartments and condominiums) and 5 years for all other commercial uses, in each case from the date of purchase.



#### **COMPLIES WITH:**

- ASME A112.18.1 / CSA B125.1
- ASME A112.18.2 / CSA B125.2

Indicates compliance to ICC / ANSI A117.1

■ EPA WaterSense®