#### **Features**

- Color and style matched to Profiles styling suite.
- Quiet close Safeseal® Gasket
- Mirrored interior with 4 adjustable glass shelves
- Includes magnetic storage area
- Includes installation hardware for recess mounting
- Can be recessed or surface mounted (surface mounting kit required)
- Electric Option Cabinet:
  - Standard knock out for 1/2" (13 mm) cable connector
  - Wired internally Front access serviceability
  - USB charging port

### Construction

- Satin anodized aluminum body
- 3 mirror design rear of cabinet and both sides of door
- Blum 170° self-closing hinges
- Safeseal

  Gasket with sealed corners on cabinet body
- Adjustable shelving at 2" (51 mm) increments

## Codes/Standards Applicable

- Electric Option Models are ETL certified to:
  - UL 962
  - CSA Standard C22.2 No. 68

#### **Dimensions**

Height: 39-3/8" (1000 mm) Width: 15-1/4" (387 mm)

Depth: 4-11/16" (119 mm) When surface mounted

15/16" (24 mm) When recessed

#### Options

- Left or Right hand hinged
- Electric includes two USB (3 amp max combined) and 120VAC outlet in Interior
- Other widths / heights / depths available

# Installation Options

**Recessed Mount** - Rough Opening - 38-5/8" H x 14-1/2" W x 4" D (981 mm H x 368 mm W x 102 mm D)

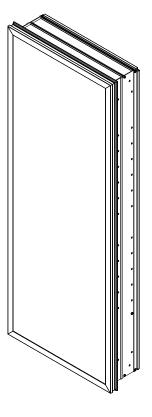
Surface Mount - Reference Surface Mount Kit when ordering

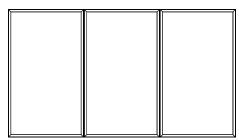
MSMK40D4B - Beveled Mirror Kit MSMK40D4P - Plain Mirror Kit MSMK40D4## - Decorative Kit

**Gangs to Profiles Mirror** - Reference Profiles Mirror Ganging Kit when ordering - PMGKIT

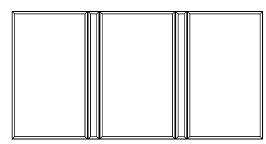
 ${\bf Gangs} \ {\bf to} \ {\bf M} \ {\bf Series} \ {\bf Cabinet} \ {\bf \cdot} \ {\bf Reference} \ {\bf M} \ {\bf Ganging} \ {\bf Kit} \ {\bf when} \ {\bf ordering} \ {\bf \cdot} \ {\bf MGKIT}$ 

**Gangs to M Series Lighting** - Reference Ganging kit for the particular light option when ordering





Example: Ganging Cabinet-to-Cabinet Arrangement



Example: Ganging Cabinet-to-Lights Arrangement

Model Number Key								
Profiles	Cabinet	Width	Height	Depth	Frame Width	Hinge Location	Options	Metal Frame Finish
Р	С	16	40	D4	T = 3/4"	L = Left	N = Non-Electric	76 = Chrome
						R = Right	E = Electric	77 = Polished Nickel
						N = Non-Handed		82 = Matte Gold
								83 = Matte Black

Page 1 of 2 USA/Canada: 1.800.877.2376 229-1312\_rA\_050118 USA/Canada: 1.800.877.2376

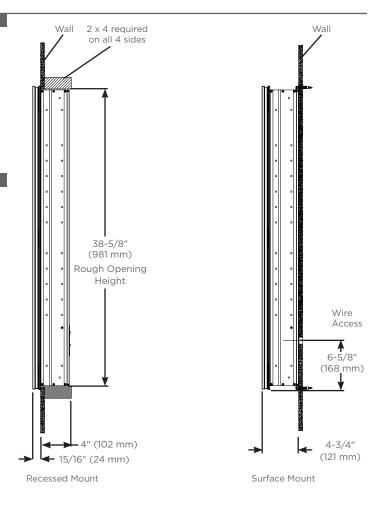
#### **Electrical System**

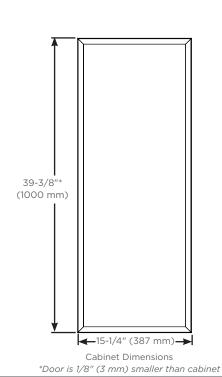
Electrical system requirement for electric option cabinets

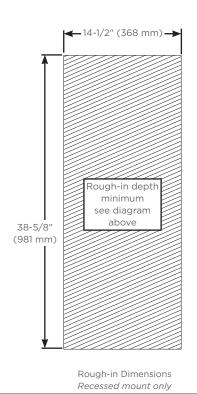
- Source: 120 VAC 60HZ 20 GFI circuit
- · Load: 120 VAC 15A max
- Field wire location as shown in drawing
- 1/2" conduit (Ø 7/8" actual) electrical knockout location shown below
- USB charging port

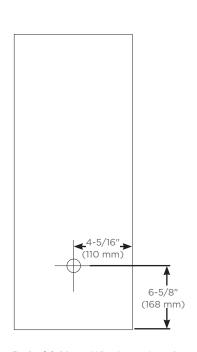
#### Optional Accessories

- · Assorted glass bins:
  - Small (GLASSBIN3.25)
  - Medium (GLASSBIN5.25)
  - Large (GLASSBIN8.5)
- Pull-out Magnifying Mirror POMM
- Push-to-open Kit MPUSHKIT
- Safety Lock Box SLB
- Swing out Magnifying Mirror SOMM
- Razor/phone holder MA-TRAY2.5
- 3 tier tray, 3 Inch MA-TRAY3
- 3 tier tray, 5 Inch MA-TRAY5









Back of Cabinet - Wire Access Location

