The Model S3 hydrant is designed for use anywhere potable water is required.

Unlike conventional hydrants which drain the water into the ground, the Model S3 employs a reservoir below frost line to contain the water. The hydrant is completely sealed to prevent surface and ground water from entering reservoir or service line. The valve, with it's unique venturi design, removes the stored water along with the water being used.

The Model S3 is equipped with a diverter spout, which allows the hydrant to be operated independently from the backflow preventer. When the hydrant is to be used with a hose, the diverter sleeve is pulled down during flow and water is automatically diverted to the backflow preventer hose connection. The diverter will work with or without a hose attached to the backflow preventer and will automatically release any time the hydrant is shut off.

An important feature of the S3 is easy maintenance. The entire working portion of the hydrant can be removed from the reservoir without any excavation.

SPECIFICATIONS:

HOSE CONNECTION BACKFLOW PREVENTER (BFP)

- NIDEL® Model 37HF
- ASSE 1052
- Field Testable (see instruction sheet)
- Two Check Valves

OPTIONAL: ASSE 1057 listed - Consists of NIDEL® Model 34HF Single Check Vacuum Breaker

Order example: S3-Bury Depth-SC

FEMALE INLET - 1" N.P.T.

MIN PRESSURE - 20 psi

MAX PRESSURE - 100 psi

MAX TEMPERATURE - 120° F

Patent Information: http://www.woodfordmfg.com/Woodford/patents/

Installation and Troubleshooting Instructions see woodfordmfg.com or call 1-800-621-6032

NOTICE

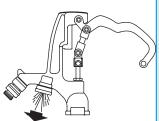
FOR WINTER USE: The hydrant must be operated at full flow, through the diverter, for a minimum of 30 seconds before and after each use to drain the hydrant and prevent freezing.

Backflow Protected Automatic Draining Freezeless

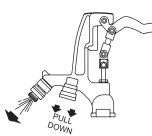
WOODFORD

Sanitary Yard Hydrant

Model S3



When the hydrant is opened to an ON position, water will flow through the diverter spout.



By pulling down on the diverter sleeve during flow, water will be diverted through the backflow preventer (BFP), and allow use with a hose.

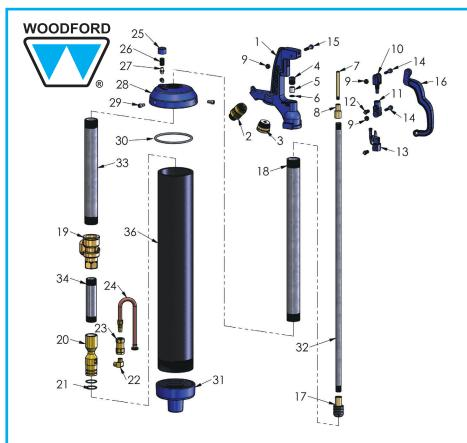


When the hydrant is closed to an OFF position, the diverter will automatically release, allowing the hydrant to drain into the reservoir. The hydrant will drain even if a pressurized or non pressurized hose is attached.



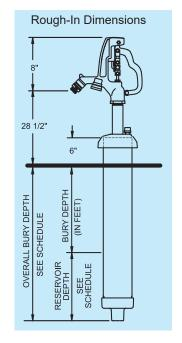
When ordering, specify bury depth.

©2019 WOODFORD Mfg. Rev. 04/16 Form No. S3.112



Bury Depth	1'	2'	3'	4' *	5'*	6' *	7' *
Reservoir Depth	10 1/2"	11 7/8"	13 1/4"	14 5/8"	16"	17 3/8"	18 3/4"
Overall Bury Depth	22 1/2"	35 7/8"	49 1/4"	62 5/8"	76"	89 3/8"	102 3/4"
Weight (lbs)	36	42	48	54	59	65	71

* Must ship by truck line due to length.



MODEL S3 PARTS LIST

ITEM	PART # 15219	DESCRIPTION S3 Head Assembly				
4	10440	(Includes Items 1-16) Head				
1 2	10449 37HF-BR	37HF Backflow Preventer				
3	15220	Diverter Assembly				
4	10100	Packing Nut				
5	10101	Packing				
6	10102	Packing Support Washer				
7	10104	Brass Rod Stem				
8 9	10011 10206	Reducing Coupling Hex Nut				
10	10444	Upper Link				
11	15211	Lower Link (with set screw 10019)				
12	10019	Set Screw				
13	15241	Cam and Clevis Assembly (blue) Link Bolt				
14 15	10020 10021	Lever Bolt				
16	10443	Lever				
17	10106	Plunger				
18	10285	Upper Pipe (21 5/16" Long)				
19	10017	Valve Body (1" NPT Inlet)				
20 21	15189 10321	Venturi Assembly Valve Body O-Ring (2 Required)				
22	10432	Brass Elbow				
23	10408	Check Valve				
24	15216	Siphon Tube Assembly				
25	10446	Vent Cap				
26	10445	3/8" Pipe Nipple Snifter Valve				
27 28	15136 15218	Casing Cover w/Warning Label				
20	15218N	Un-Threaded Casing Cover				
		w/Warning Label (Pre-Sept 2013)				
29	10409	Reservoir Clamp Screw				
30	10410	Reservoir O-Ring				
31 32	10401	Inlet Casting				
32 OPERATING PIPE (Bury Depth & Length)						
	10023	1' Bury (35 ½" Long)				
	10024	2' Bury (47 ½" Long)				
	10025	3' Bury (59 ½" Long)				
	10026 10027	4' Bury (71 ½" Long) 5' Bury (83 ½" Long)				
	10028	6' Bury (95 ½" Long)				
	10029	7' Bury (107 1/2" Long)				
33 1 1/4" LOWER PIPE CASING						
	10270	(Bury Depth & Length) 1' Bury (13 3/4" Long)				
	10270 10271	2' Bury (25 ¾" Long)				
	10272	3' Bury (37 ¾" Long)				
	10273	4' Bury (49 3/4" Long)				
	10274	5' Bury (61 ¾" Long)				
	10275 10276	6' Bury (73 ¾" Long)				
34		7' Bury (85 ¾" Long) SION PIPE				
0.		(Bury Depth & Length)				
	10411	1' Bury (5 5/8" Long)				
	10412	2' Bury (7" Long)				
	10413 10414	3' Bury (8 3/8" Long) 4' Bury (9 3/4" Long)				
	10414	5' Bury (11 1/8" Long)				
	10416	6' Bury (12 ½" Long)				
	10417	7' Bury (13 7/8" Long)				
35	RESERVO					
(Bury Depth & Length) 10421 1' Bury (26" Long)						
	10421	1' Bury (26" Long) 2' Bury (39 1/4" Long)				
	10423	3' Bury (52 ¾' Long)				
	10424	4' Bury (66" Long)				
	10425	5' Bury (79 ½" Long)				
	10426	6' Bury (92 ¾ " Long)				
	10427 15201	7' Bury (106 ¼ " Long) Warning Label Kit				
	10201					

RK-Y1 Repair Kit (Includes Items 4-7 & 17) RK-SHL Repair Kit (Includes Items 9-15)

For more information contact...

WOODFORD MANUFACTURING COMPANY